

CRP329 Product Profile





Product Overview_

CRP – Creader Professional, meaning a more professional code reader, is a small-sized personal diagnostic tool developed by LAUNCH to meet more profound diagnostic demand from DIY market. Based on Android OS, and integrated with OBD&EOBD standard protocols and basic diagnostic functions of all car systems, it makes diagnosis and maintenance easier and cost even less.

Meanwhile, with the application of Engine Oil Reset and TPMS, etc., it makes product more competitive._





Product Main unit Appearance_





Product Connect Appearance_



Main Functions

Diagnostic Function

- ■Read DTC_
- □Clear DTC
- □Read Data Stream
- □Read ID Information
- □Full System Diagnosis

golo Function

- ■Remote Diagnosis
- □IM Chat
- **□**Share

Reset Function

- ■Engine Oil Reset
- □Electronic Brake Reset
- ☐Steering Angle Reset
- □BMS. RESET
- DPF RESET
- **TPMS RESET**

Other Functions

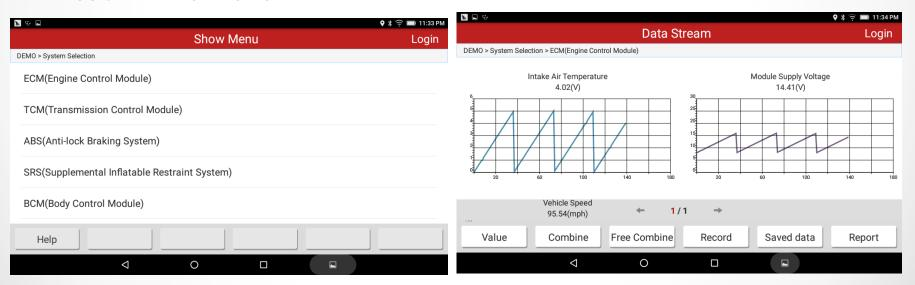
- ■Wi-Fi Network
- ■Multimedia of Camera, etc.



Main Software Functions_

CRP329CRP229 contains all ECU diagnosis but limited to basic diagnostic functions only, not including Actuation Test and Special Function. See below:

- ➤ Read DTC
- **≻Clear DTC**
- ➤ Read Data Stream
- ➤ Read ID Information





Covered more than 40 pcs of diagnostic software:

AUDI	HONDA	PORSCHE	EuroFord	USAFORD
BENZ	HYUNDAI	RENAULT	Romeo	
BMW	JPISUZU	SAAB	Jaguar	
CHRYSLER	KIA	SEAT	Dacia	
CITROEN	LANDROVER	SKODA	VAUXHALL	
DAEWOO	MAZDA	SMART	MINI	
FIAT	MITSUBISHI	SPRINTER	LANCIA	
GM	NISSAN	SUBARU	Acura	
VOLVO	OPEL	SUZUKI	INFINITI	
VW	PEUGEOT	TOYOTA	Lexus	

Android core for fast running speed

- Android 6.0
- 1.0GHz Quad-Core Processer
- 1G Memory
- 16G HD, Extended Micro SD(TF)Card up to 32G.
- 3450mAh Polymer Lithiumlon Battery
- 7" Color Capacitive Touch Screen
- Support Wi-Fi Network
- Support BT 4.0、GPS。
- Support Camera Shooting



1.0GHz <u>Quad-Core</u> <u>Processer</u> .

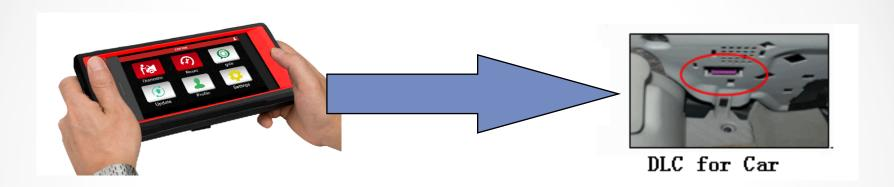


Wireless Communication



Product Operation

1, Connect Device_



2, Switch on device


Press power button on the left for 3s to switch on the device

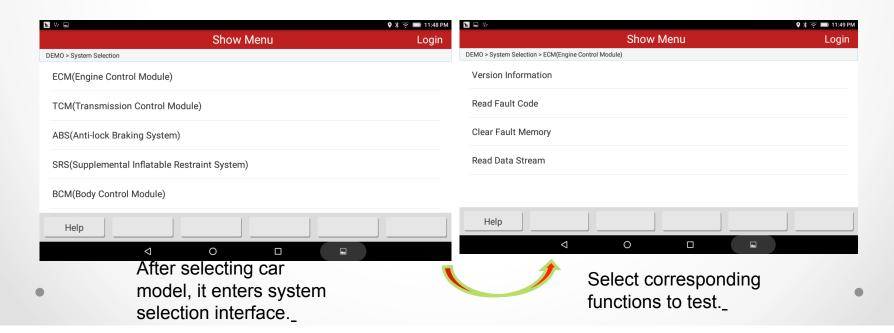


Product Operation

3, How to Diagnose





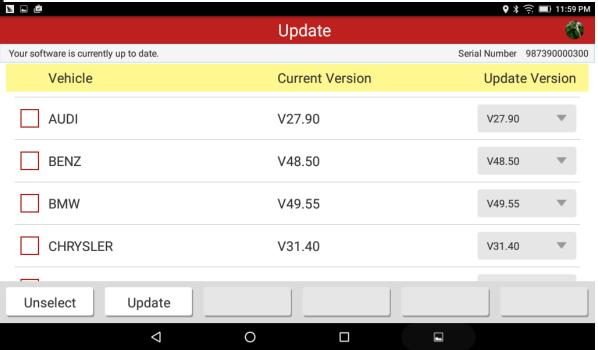




Product Operation



Software Upgrade



Enter software main interface. Click Update to enter upgrading interface

Select corresponding software of the car model to be upgraded. Click Update Automatically download._

Package Information



Thanks

