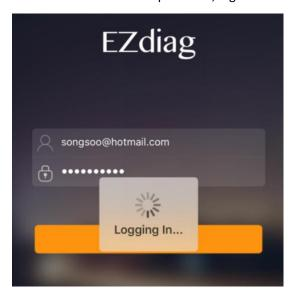
How to purchasing Icarscan software on APP?

Steps:

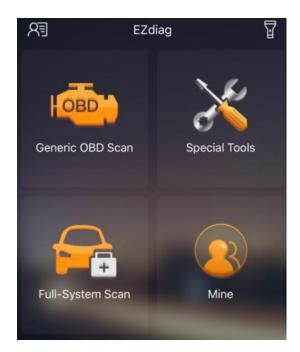
1.Run Icarscan APP "EZdiag"




2.Enter in user name and password, log on APP




3.Main Menu




4. Click "Full-system Scan" buy car software and click "Special Tools" buy the special function software





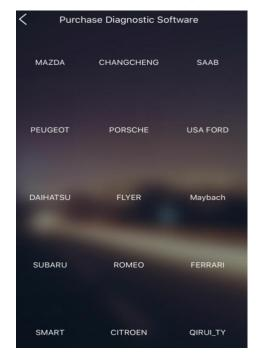
5.Car software icon



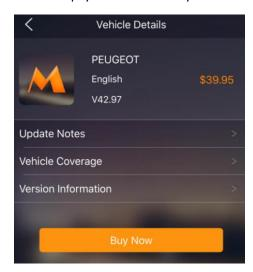
Choose "Purchase More"




Please choose which software you want to buy

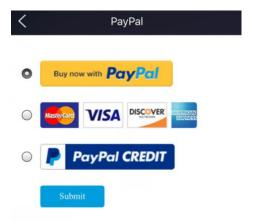


Make the payment (Click "Buy Now")



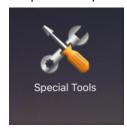


Choose payment method



Click "Submit" Finish the payment

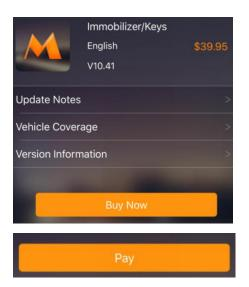
6.If purchase Special function software , click the icon as bellow :



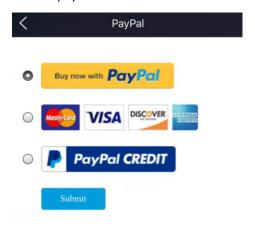
Choose the Special software which you want



Make the payment (Click "Buy Now")



Choose payment method



Click "Submit", finish the payment .