
## Renault PIN Code reading and Key programming

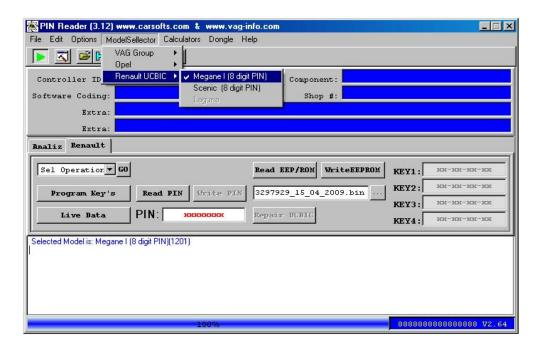
Reading immobilizer PIN code and Key programming on Renault Megane and Megane Scenic modules with UCBIC (BSI) module from 1999 to 2003 year via OBD II.

Renault Megane - 1999 to 2003 Renault Megane Scenic - 1999 to 2003

UCBIC (BSI) module like this:



PIN Code reading and Key programming procedure:



Start PINReader.exe Ver 3.12 Select from Model Selector

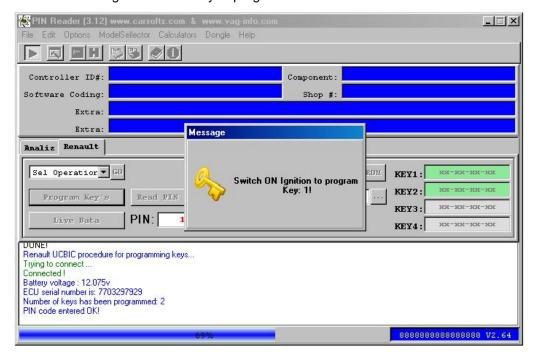
"Renault UCBIC" -> "Megane I (8 digit PIN)" or "Scenic (8 digit PIN)".

Click "Program Key's" for PIN reading and Key programming...

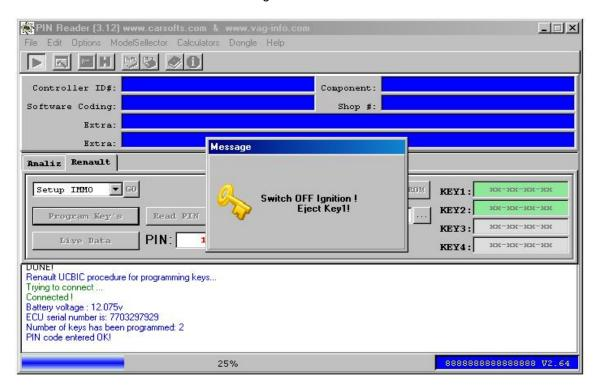
PIN Reader (3.12) www.carsofts.c		X
	D	
Controller ID#:	Component:	
Software Coding:	Shop #:	
Extra:		
Extra:	Message	
Renault  Setup IMMO GO  Program Key's Read PI  Live Data PIN:  I PIN Lode is: 1335b252  Renault UCBIC found READING: 0001E0  Memory READ OK! DONE!  Renault UCBIC procedure for programming Trying to connect	1	ROM KEY1: 30K-30K-30K-30K  KEY2: 30K-30K-30K-30K  KEY3: 30K-30K-30K-30K  KEY4: 30K-30K-30K-30K
Connected !	5%	8888888888888 V2.64

After Read PIN code started "Renault Megane/Scenic Key programming procedure".

After this message insert first Key to program.

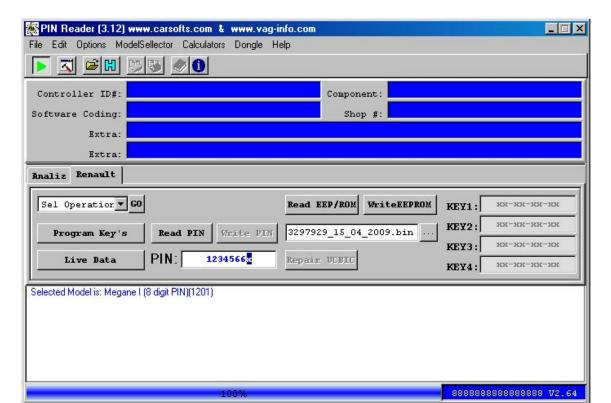


## Switch On Ignition ...

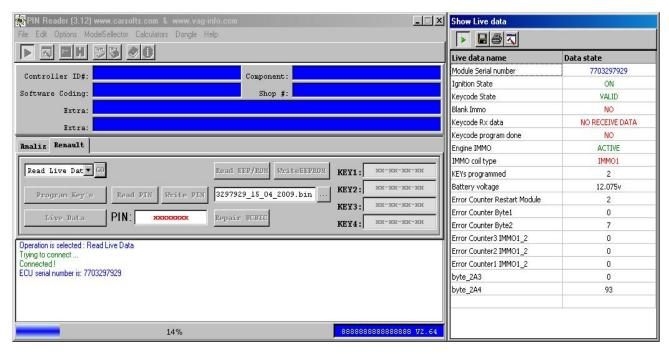


After "Switch OFF Ignition" first Key is programmed.

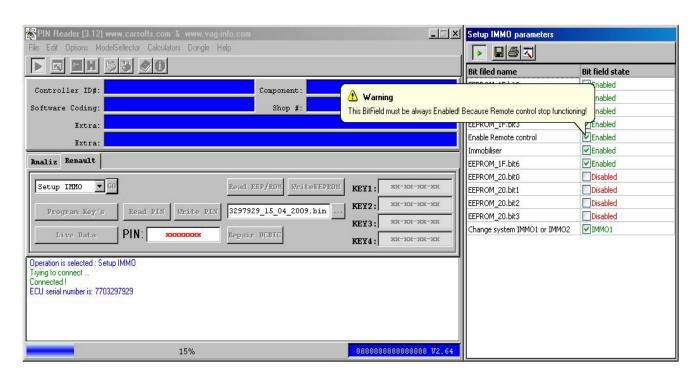
Programming procedure for the next key is analogous ...



## Manual entering PIN code.



Read Live Data from UCBIC module.



Read and change Setup IMMO parameters .